# Taiji practice attenuates psychobiological stress reactivity - a randomized controlled trial in healthy subjects

Running Title: Taiji practice attenuates psychobiological stress reactivity

Marko Nedeljkovic\*<sup>a</sup>, Brigitte Ausfeld-Hafter<sup>a</sup>, Konrad Streitberger<sup>b</sup>, Roland Seiler<sup>c</sup>, Petra H. Wirtz<sup>d</sup>

<sup>a</sup> University of Bern, Institute of Complementary Medicine, Imhoof-Pavillon, Inselspital, CH-3010 Bern, Switzerland

<sup>b</sup> Inselspital Bern, University Department of Anesthesiology and Pain Therapy, CH-3010 Bern, Switzerland

<sup>c</sup> University of Bern, Institute of Sport Science, Alpeneggstrasse 22, CH-3012 Bern, Switzerland

<sup>d</sup> University of Bern, Department of Psychology, Biological and Health Psychology, Alpeneggstrasse 22, CH-3012 Bern, Switzerland

## \* Address for correspondence and reprint requests:

Marko Nedeljkovic

University of Bern

Institute of Complementary Medicine KIKOM

Imhoof-Pavillon, Inselspital

3010 Bern, Switzerland

Tel.: +41 31 632 9758

Fax: +41 31 632 4262

Email: marko.nedeljkovic@kikom.unibe.ch

## Abstract

*Background:* Stress reducing effects of Taiji, a mindful and gentle form of body movement, have been reported in previous studies, but standardized and controlled experimental studies are scarce. The present study investigates the effect of regular Taiji practice on psychobiological stress response in healthy men and women.

*Methods:* 70 participants were randomly assigned to either Taiji classes or a waiting list. After 3 months, 26 (8 men, 18 women) persons in the Taiji group and 23 (9 men, 14 women) in the waiting control group underwent a standardized psychosocial stress test combining public speaking and mental arithmetic in front of an audience. Salivary cortisol and  $\alpha$ -amylase, heart rate, and psychological responses to psychosocial stress were compared between the study groups. (ClinicalTrials.gov number, NCT01122706.)

**Results:** Stress induced characteristic changes in all psychological and physiological measures. Compared to controls, Taiji participants exhibited a significantly lower stress reactivity of cortisol (p = .028) and heart rate (p = .028), as well as lower  $\alpha$ -amylase levels (p = .049). They reported a lower increase in perceived stressfulness (p = .006) and maintained a higher level of calmness (p = .019) in response to psychosocial stress.

*Conclusion:* Our results consistently suggest that practicing Taiji attenuates psychobiological stress reactivity in healthy subjects. This may underline the role of Taiji as a useful mind-body practice for stress prevention.

## Keywords

Taiji, psychosocial stress, salivary cortisol, salivary α-amylase, heart rate

### Introduction

The harmful impact of stress on health has been documented repeatedly (Brotman et al., 2007; Ehlert et al., 2001; Rozanski et al., 1999; Shonkoff et al., 2009). Stress reactivity research suggests that adverse consequences of psychosocial stress on physical and mental health may relate to stress-induced activation of different stress-responsive physiological systems (Brotman et al., 2007; Ehlert et al., 2001; Lovallo and Gerin, 2003; Raison and Miller, 2003). Large-magnitude physiological reactions to acute stressors in particular, often combined with delayed recovery, could be identified as stress-related risk factors for cardiovascular disease (Chida and Hamer, 2008; Chida and Steptoe, 2010; Steptoe et al., 2006). More precisely, stress-induced hyperreactivity of the two main human stress systems, the hypothalamus-pituitary-adrenal (HPA) axis with its end-product cortisol and the sympathetic nervous system (SNS) may increase cardiovascular risk, either alone and / or by inducing adverse changes in intermediate biological risk factors for cardiovascular disease such as coagulation activity, inflammation, or lipids (Brotman et al., 2007; Chida and Steptoe, 2010; Hamer et al., 2010; Lovallo and Gerin, 2003; Rosmond and Bjorntorp, 2000; Rozanski et al., 2005; Steptoe et al., 2007; von Kanel et al., 2001).

These findings underline the importance of investigating stress preventive interventions and their effects on psychobiological stress reactivity. By now, cognitive behavioural stress management has been repeatedly shown to markedly decrease psychological and biological reactivity towards psychosocial stress in healthy subjects (Gaab et al., 2003; Hammerfald et al., 2006). In contrast, the effectiveness of mind-body interventions for reducing psychosocial stress reactivity so far has only been examined for compassion meditation, showing a dose dependent effect on immune and psychological stress responses (Pace et al., 2009).

Mind-body practices are characterized as methods focusing on the interactions among the brain, mind, body, and behaviour, with the intent of using the mind to affect physical functioning and promoting health (U.S. National Institutes of Health, 2010). In fact, an increasing amount of scientific evidence suggests that mind-body practices, such as Taiji, might contribute to improvements in physical and mental health (Jahnke et al., 2010; Klein and Adams, 2004; Wang et al., 2010a; Wang et al., 2010b). Taiji - variably spelled Taijiquan, Tai Chi or Tai Chi Chuan - is a mindful and gentle form of slow body movements with roots in ancient Chinese martial arts. Because of its integration of numerous physical, cognitive, and contextual components which potentially have independent as well as synergistic therapeutic value, Taiji has been described as a complex multi-component mind-body practice (Wayne and Kaptchuk, 2008).

A few studies suggest that Taiji may have stress reducing effects. Two studies suggest that practicing Taiji has short- and long-term effects on the basal activity of the HPA-axis. In his pioneering research work, Jin (1989) found that practicing Taiji for 60 min reduced cortisol levels after Taiji as compared to before. Similarly, results from a non-controlled pilot study found reduced salivary cortisol levels in healthy subjects, both immediately and four weeks after they completed a Taiji beginners course (Esch et al., 2007). Hitherto, studies exploring the suitability of Taiji as a stress management intervention are scarce. In terms of stress as measured by psychological measures only, a decrease of self-reported stress was observed in healthy young adults as well as in elderly subjects with cardiovascular disease risk factors and persons with HIV disease (Esch et al., 2007; Robins et al., 2006; Taylor-Piliae et al., 2006). To date, one randomized-controlled study assessed the effect of 60 min of Taiji practice on the psychobiological recovery of subjects after they were exposed to a nonvalidated stressor intended to induce mental and emotional stress by having them watch stressful movies and perform mental arithmetic under time-pressure and noise (Jin, 1992). A decrease of salivary cortisol was measured after Taiji as well as after three different interventions (reading, brisk walking, meditation). However, due to limited saliva sampling and missing pre-stress baseline measurement, findings from this study remain inconclusive.

Taken together, studies measuring self-reported psychometric parameters consistently suggest that Taiji may serve as an effective stress management intervention technique, but its effects on physiological reactivity to acute stress remain unclear.

To the best of our knowledge, randomized controlled trials examining the effects of Taiji on physiological and psychological reactivity to standardized psychosocial stressors have not yet been reported. We thus set out to investigate the effects of Taiji on psychobiological reactivity to a standardized and well-validated stressor, the Trier Social Stress Test (TSST). We repeatedly assessed different measures of independent stress responsive systems such as self-reported stressfulness, mood, and calmness, as well as the physiological stress indicators salivary cortisol, salivary  $\alpha$ -amylase levels and heart rate. We hypothesized that practicing Taiji would be associated with lower psychobiological stress reactivity.

## Methods

## Participants and design

The ethics committee of the Canton of Bern, Switzerland formally approved the research protocol. Recruitment was carried out from April 2010 to August 2010 through advertisement of the study on pin boards and on the websites of the University of Bern and the University Hospital in Bern.

Through telephone screening, healthy subjects aged from 18 to 50 years and fluent in German were included if the following exclusion criteria did not apply within the six months prior to the screening (yes/no): regular or occasional intake of any medication, any self-reported acute or chronic somatic or mental disorders, smoking more than five cigarettes/day, consumption of more than two alcoholic drinks/day, consuming any kind of addictive substances, any previous participation in stress research projects (in order to ensure that

subjects included were naïve to the TSST protocol), more than one week of predictable absence during the intervention period, any previous practical experience with Taiji exercises. Women who were using hormonal contraceptives, were pregnant or planning to become pregnant during the study were also excluded. The included subjects received complete written and oral descriptions of the study. Informed written consent was obtained before participating. After baseline examination was completed, the participants were randomly assigned to either the Taiji group or the waiting control group. The allocation ratio was 1:1. Allocation concealment was achieved by using sequentially numbered, opaque and sealed envelopes. An independent research assistant generated the random allocation sequence by sealing, mixing and subsequently numbering 80 opaque envelopes. They were opened individually by the primary investigator (MN) for each eligible subject who had agreed to participate in the study and completed baseline examination. TSST examination was completed only on subjects with compliance to start and test instructions. The participant inclusion process is depicted in Figure 1.

#### Taiji intervention

The Taiji course being offered to the intervention group started in September 2010 and lasted for 12 weeks. The training sessions of 60 minutes took place twice a week. Taiji classes differed in composition (participants chose 2 of 6 potential training time points per week) and size (5 to 15 participants per session). Participants who missed a class were asked to attend a make-up class. The intervention group was encouraged to practice Taiji at home in addition to the classes. The average number of home practice sessions was assessed retrospectively using a brief self-report questionnaire at the end of the course. Participants' class attendance was journalized by the Taiji teacher. All classes were held by the same Taiji teacher. He was trained in China as well as in Europe, has 10 years of Taiji experience, and is a certified Taiji teacher as awarded by the Swiss Society for Qigong and Taijiquan (Schweizerische Gesellschaft für Qigong und Taijiquan – SGQT).

In the Taiji course, participants were taught the first 18 sequences of the 37 Chen Man-Ch'ing Yang-Style Taiji short form. An adaptation of five simplified Taiji movements from this form has been previously used in Taiji trials on patients with chronic heart failure (Yeh et al., 2004; Yeh et al., 2011). As our study participants were all healthy, we decided not to simplify the form but to teach the first 18 movements consecutively, as recommended by Robinson (2006). The main reasons for choosing this form are the following: (1) inclusion of the basic Taiji principles such as extension, relaxation and alignment of the body, as well as holistic and mindful body movements (Wolf et al., 1997), (2) feasibility given the moderate teaching and practicing time of two hours per week for three months, (3) enhanced embodiment of basic Taiji principles thanks to frequent repetitions enabled by the shortness of the 18 sequences. Moreover, the Cheng Man-Ch'ing form is widely taught in Switzerland and subjects interested in learning the remaining part of this form after the study would easily find a suitable Taiji-school. Each Taiji session began with warm-up exercises (15 min) followed by practicing Taiji movements and reviewing the underlying principles (35 min) and concluded with Taiji related breathing and relaxation exercises (10 min).

Prior to group allocation participants of both study groups were requested not to take part in any new physical exercise or mind-body program during their study participation. All participants agreed with this request. After the termination of the study, an equivalent Taiji training was offered to all subjects participating in the control group.

## Assessment of potentially confounding variables

*Potential Taiji-related confounding variable*. We assessed participants' previous regular practical experience (in months) with self-applicable mind-body practices (i.e. meditation, Feldenkrais, Alexander Technique, Qigong, Yoga, Pilates, guided imagery, deep breathing

exercises, progressive muscle relaxation and Reiki) at baseline to rule out a non-Taiji related influence of prior mind-body practice experience on the parameters under study.

*Potential confounders of physiological stress reactivity*. We controlled for age (Kudielka et al., 2004), as well as for menstrual cycle phase (luteal vs. follicular phase, see below) and gender as salivary cortisol reactivity in hormonal contraceptive-free female subjects is blunted during the follicular phase and differs from cortisol reactivity in male subjects (Kirschbaum et al., 1999). We asked all female participants to fill out a questionnaire assessing duration (days) and regularity of the menstrual cycle phase (yes/no), as well as the dates of onset of menstruation before and after the stress test examination. Luteal phase was defined as the time span of 14 days before onset of menstruation (Lenton et al., 1984). Additionally, we controlled for the cardiovascular risk factors smoking (number of cigarettes smoked per day) and body mass index (BMI, kg/m<sup>2</sup>, see Table 1), as well as for regular physical activity (average hours per week) during the intervention period (Benson et al., 2009; Rimmele et al., 2007; Rohleder and Kirschbaum, 2006).

## Procedure of the Trier social stress test (TSST) examination

The experimental sessions were conducted during the first 3 weeks after termination of the 12 week Taiji intervention between 1300 h and 1800 h. The timing of the stress test performance was balanced between males and females and between participants in the two study groups. Participants were told to refrain from eating and drinking anything but water for 2 h and from intense physical activity, caffeine, nicotine, and alcohol during the 24 h before the experiment. Participants' compliance to preparatory instructions and absence of the exclusion criteria was verified; non-compliant participants were excluded from the TSST. Next, the ECG recording equipment was attached and the recording was started. We used the Trier Social Stress Test (TSST) combining a 10 min preparation phase followed by a 5 min mock job interview, and a 5 min mental arithmetic exercise (Kirschbaum et al., 1993). Both tasks

were performed two meters in front of two evaluative panel members dressed in white laboratory coats, and a conspicuous video camera and microphone. The socio-evaluative character of this performance task was further underlined by presenting the panel members (a retired male finance manager and a female psychologist) as experts in evaluation of nonverbal behaviour. The TSST reliably activates HPA-axis and the sympathetic nervous system (Dickerson and Kemeny, 2004). During recovery, subjects remained seated in a quiet room for 60 min.

#### Outcome measures

All outcomes of interest were measured during the TSST-examination sessions. Physiological as well as psychometric measures were evaluated. Stress reactivity of repeated salivary cortisol levels (i.e. the interaction group-by-stress) was defined as the main outcome measure. Secondary measures included repeated  $\alpha$ -amylase, heart rate, and different psychometric assessment tools.

*Physiological Measures.* Saliva samples (Salivette **®**; Sarstedt AG, Sevelen, Switzerland) were obtained for determination of salivary cortisol (10 min (-20 min) and 1 min (-10min) prior to the TSST and immediately (+1 min) as well as 10, 20, 30, 45 and 60 min after stress cessation) and α-amylase levels (-20 min, -10 min, +1 min, +10 min, +20 min, +45 min). Samples were stored at -20 °C until assaying. After thawing, saliva samples were prepared for biochemical analysis by centrifuging at 3000 rpm for 5 min to produce a clear supernatant of low viscosity. Estimation of salivary free cortisol was performed using a chemiluminescence immunoassay with high sensitivity of 0.16 ng/mL (IBL Hamburg, Germany). Levels of α-amylase were determined following previously described methods (Rohleder and Nater, 2009). Both salivary cortisol and salivary α-amylase were analyzed in a commercial laboratory (Dresden LabService GmbH, Dresden, Germany). Inter- and intra-assay coefficients of variation were both below 8% (cortisol), and 10% (α-amylase),

respectively. A single-channel electrocardiogram (ECG, standard lead) was recorded continuously at 4036 Hz throughout the experimental session using a portable heart rate (HR) monitoring device (Medikorder MK3, TOM-Medical, Graz, Austria). HR data was aggregated to 5 min HR segments. The first 5 min HR segment (-10 min) was defined as baseline. HR segments measured before (-5 min), during (+5 min, +10 min) and after the stress task (+15 min, +20 min) were considered in statistical analyses.

Psychometric measures. Baseline group characteristics included assessment of perceived stress and depression symptoms. Perceived stress was assessed by the German version of the Perceived Stress Scale (PSS) (Cohen and Williamson, 1988). This 10-item selfreport questionnaire measures subjects' evaluation of the stressfulness of the situations experienced in the past month of their lives. Items in the PSS were designed to assess how predictable, uncontrollable and overloading participants consider their lives. Good internal consistency is reported (Cronbach's  $\alpha = .78$ ). Depressive affect and negative thought patterns were measured by using the "Allgemeine Depressionsskala-Kurzform" (ADS-K) questionnaire (Hautzinger and Bailer, 1993), the German version of the "Center for Epidemiological Studies Depression Scale" (CES-D) (Radloff, 1977). This questionnaire was developed for research in the general population and has shown good internal consistency (Cronbach's  $\alpha = .90$ ). We measured psychological TSST stress reactivity at baseline and immediately after stress cessation: the Multidimensional Mood Questionnaire (MDMQ) assesses self-reported mood and calmness with good internal consistencies ("mood" -Cronbach's  $\alpha = .75$  to .87; "calmness" - Cronbach's  $\alpha = .77$  to .83) (Stever et al., 1997). Psychological evaluation of perceived stressfulness during the TSST examination was obtained by completion of a visual analogue scale (VAS) ranging from 0 to 10 with 0 indicating no stress experienced at all.

## Statistical analysis

Data were analysed using SPSS (version 18) statistical software package for Macintosh (IBM SPSS Statistics. Somers, NY, USA). The calculation of the optimal total sample size has been conducted using the statistical software G\*Power (Buchner et al., 1997). Based on prior research on cortisol stress responses reporting effect sizes ranging from  $f^2 = .28$  to .35 (Gaab et al., 2003; Storch et al., 2007), the optimal total sample size of N = 64 was calculated a priori to detect an expected medium to large effect size of  $f^2 = .25$  with a power  $\ge .85$  and  $\alpha =$ .05 (effect size conventions:  $f^2$ : .02 = small, .15 = medium, .35 = large; see Cohen, 1988). Effect size parameters (f) were calculated from partial  $\eta^2$ -values and are reported where appropriate (effect size conventions: f: .10 = small, .25 = medium, .40 = large; see Cohen,1988). All analyses were two-tailed, with the level of significance set at p < .05 and the level of borderline significance at p < .10. Unless indicated, all results are presented as mean ±standard error of means (S.E.M.). Prior to statistical analyses all data were tested for normal distribution and homogeneity of variance using a Kolmogorov-Smirnov and Levene test. As cortisol levels were skewed we log-transformed (log10) cortisol data and obtained a normal distribution. Log-transformed cortisol data were used in statistical analyses but for reasons of clarity untransformed data are depicted in Figure 2a.

Group characteristics were analyzed by  $\chi^2$ -analysis for categorical data, and independent samples *t*-test for continuous data. Group differences in TSST related baseline values were also tested by *t*-tests.

To reveal possible time and condition effects, repeatedly measured physiological and psychological data were analyzed by using two way ANCOVAs with repeated measurements with group as the independent factor (Taiji group vs. control group) and cortisol, heart rate,  $\alpha$ -amylase, perceived stressfulness, mood, and calmness data as repeated dependent factors. We applied Huynh-Feldt correction where appropriate.

To prevent overcontrolling given our sample size (Babyak, 2004), we performed a two-step procedure for analyses of physiological parameters. In the first step, representing the

11

main analysis for the primary outcome measure cortisol, we calculated repeated cortisol ANCOVAs while controlling for cortisol baseline levels, prior experience with self-applicable mind-body practices, age, menstrual cycle phase, and gender as a priori defined covariates. Significant effects were further tested in a second step, where we additionally controlled for smoking and BMI, as well as regular physical activity during the intervention period. Analyses for  $\alpha$ -amylase and heart rate were calculated accordingly. In analyses of repeated psychological data, we controlled for prior mind-body practice experience as a covariate.

Post-hoc testing of significant effects in the main analyses included separate recalculation of the previously described ANCOVA analyses for each of the repeated time points.

#### Results

Of the 112 subjects who underwent a telephone screening, 40 subjects did not fulfil selection criteria. Reasons for exclusion and drop-out are documented in Figure 1. Of the remaining 74 subjects, 70 successfully underwent baseline examination and were randomly assigned to either the Taiji group (N = 35) or to the waiting control group (N = 35). TSST examination was completed by 26 subjects from the Taiji group (mean age  $35.77 \pm 1.61$ ; 69% female) and by 23 subjects from the control group (mean age  $35.74 \pm 1.31$ ; 61% female) as 21 subjects dropped out before the TSST or did not fulfil inclusion criteria for the TSST (Fig. 1). Since 95% of all dropouts have not attended the TSST examination, an intention-to-treat approach is not applicable to this study design. Therefore only subjects completing the TSST were included in data analysis. We had no missing data. No adverse effects of the Taiji training were observed or reported.

## Group characteristics

The two study groups did not significantly differ in group characteristic (Table 1) and dropout rate (p = .603). Drop-out subjects did not significantly differ from the subjects completing the study in any group characteristic (p's > .415), except BMI (21,17 ±.49 (drop-out group)) vs. 23,49 ±.51 (final study group); p < .001).

## Physiological stress reactivity

At baseline, the study groups did not differ in cortisol,  $\alpha$ -amylase, or heart rate. The TSST induced significant increases in all physiological measures under study (main effects of stress: p's < .001). When controlling for confounders considered in the main analyses, a significant main effect of stress was observed for cortisol (p < .001) and heart rate (p = .027), but not for  $\alpha$ -amylase (p = .91).

*Cortisol.* The Taiji group showed an attenuated cortisol stress reactivity as compared to the control group while controlling for the first set of confounders (i.e. physiological baseline level, age, gender, menstrual cycle phase, and prior mind-body practice experience) [interaction group-by-stress: F(2.92/122.50) = 3.16, p = .028, partial  $\eta^2 = .07$ , f = .27; main effect of group: F(1/0.79) = 2.99, p = 0.091; Fig. 2a]. Additional controlling for the second set of confounders (i.e. smoking status, BMI, and physical activity) did not significantly change results (p = .044, resp. p = .122). Post-hoc tests revealed a trend towards lower cortisol levels 10 min [F(1/0.22) = 3.80, p = .058], 30 min [F(1/0.20) = 2.96, p = .093], 45 min [F(1/0.20) = 3.71, p = .061] and 60 min after stress cessation [F(1/0.20) = 3.80, p = .058] in the Taiji group, suggesting a lower increase and a faster recovery of salivary cortisol in the intervention group (see Fig. 2a).

Alpha-amylase. Compared to controls, participants of the Taiji group showed significant lower  $\alpha$ -amylase activity before and after stress while controlling for the first set of

confounders [main effect of group: F(1/100795.10) = 4.12, p = .049, partial  $\eta^2 = .089$ , f = .31; Fig. 2b]. No significant group difference was found for  $\alpha$ -amylase stress reactivity [interaction group-by-stress: p = .16]. After additional consideration of the second set of confounders the main effect of group remained significant (p = .040) and a trend towards reduced  $\alpha$ -amylase stress reactivity in participants of the Taiji group was revealed [interaction group-by-stress: p = .086]. Post-hoc testing showed significantly lower  $\alpha$ -amylase levels 10 min [F(1/40874.38) = 6.63, p = .014], 20 min [F(1/23952.02) = 4.03, p = .051] and 45 min after stress cessation [F(1/41612.24) = 8.66, p = .005] in the Taiji group as compared to the control group, indicating a faster recovery (see Fig. 2b).

*Heart rate*. The main analysis revealed a significantly blunted heart rate stress reactivity in the Taiji group compared to the control group [interaction group-by-stress: F(2.55/173.76) = 3.34, p = .028, partial  $\eta^2 = .087$ , f = .31; Fig. 2c]. Furthermore, the participants of the Taiji group showed a trend towards lower heart rate levels before and after the stress protocol [main effect of group: F(1/750.01) = 3.15, p = .083; Fig. 2c]. Additional controlling for the second set of confounders did not significantly change results. Post-hoc tests revealed that participants of the Taiji group exhibited significantly lower heart rate levels during the first 5 min [F(1/559.40) = 5.93, p = .019], and the second 5 min [F(1/569.63) = 4.33, p = .044] of the TSST as compared to controls (see Fig. 2c).

## Psychological stress reactivity

At baseline subjective measures of perceived stressfulness, mood, and calmness did not differ between study groups. The TSST significantly increased perceived stressfulness, worsened mood, and reduced calmness in all study participants (main effects of stress: p's < .001). Controlling for prior experience with self-applicable mind-body practices did not significantly change findings. Compared to the controls, participants in the Taiji group reported significantly less stressfulness [F(1/16.37) = 8.48, p = .006, partial  $\eta^2$  = .156, *f* = .43], maintained a higher level of calmness [F(1/21.79) = 5.87, p = .019, partial  $\eta^2$  = .113, effect size *f* = .36] and tended towards a lower decrease of mood [F(1/17.78) = 3.43, p = .070] in reaction to the TSST (see Table 2).

## Discussion

This is the first randomized-controlled study to explore effects of Taiji on measures of adrenocortical, autonomic, and psychological responses to a standardized and validated psychosocial stress task in healthy Taiji beginners. We found for the first time markedly reduced psychobiological stress responses in Taiji practitioners as compared to a non-Taiji control group, i.e. attenuated cortisol and heart rate stress reactivity, lower  $\alpha$ -amylase levels, as well as lower perceived stressfulness and better maintenance of calmness in response to the stress task. Baseline values did not differ between groups and stress induction proved to be successful, as indicated by the expected significant increases in all physiological measures under study in the total sample.

The present results extend previous research by suggesting an overall stress-buffering effect of Taiji practice on a broad array of measures representing different stress-responsive systems with effect sizes ranging from medium to large. Notably, we recruited Taiji beginners and our Taiji intervention lasted for 12 weeks. As Taiji is thought to improve its beneficial effects with increasing practice skills over years (Cheng, 1982), it can be speculated that the observed effects may be even more pronounced in advanced Taiji practitioners.

In contrast to stress management interventions (Gaab et al., 2003; Hammerfald et al., 2006; Storch et al., 2007), the Taiji course in our study was neither designed nor taught as a form of stress management. It was conceptualized to convey an embodiment of basic Taiji

principles by applying a guided introspective teaching approach. We did not train any specific coping strategy (e.g. cognitive restructuring) nor did we use role-plays or psychodrama course elements as often used in cognitive behavioral (Gaab et al., 2003; Hammerfald et al., 2006) and resource activating stress management programs (Storch et al., 2007). In contrast to our Taiji course, training elements of such stress management programs may, in addition to their specific effects on stress appraisal, have more similarities to the TSST situation and therefore might additionally prepare for the stress test itself. Considering the lacking emphasis on stress management in the Taiji intervention, the incongruence between the training environment and the TSST setting, and the focus on developing Taiji related body awareness and body mechanics, we feel that the stress protective effects of Taiji observed in our study are likely to result from a mindful embodiment of effortless stability and calmness in motion. This reasoning is further supported by our finding that, similarly to the Taiji effect, the control variable "prior experience with mind-body practices" (other than Taiji) was significantly associated with blunted cortisol stress reactivity, lower  $\alpha$ -amylase levels, as well as lower perceived stressfulness and better maintenance of mood in response to the stress task (p's < .040).

Prior research further supports that the observed attenuation of psychobiological stress reactivity in our Taiji group may relate to mind-body interaction effects. An increased body awareness induced by regular Taiji practice has been reported in previous studies (Gyllensten et al., 2010; Uhlig et al., 2010) and is likely to enhance a resource activating embodiment. Maintaining resource activating embodiment in turn has been shown to reduce cortisol levels under resting conditions (Carney et al., 2010). Moreover, coping strategies including embodiment were an integrated part of a resource activating stress management program found to attenuate the reactivity of the HPA-axis in response to the TSST (Storch et al., 2007). As participants did not report any Taiji-participation induced increase in social contacts (data not shown), it seems unlikely that the observed stress-buffering in the Taiji

group relates to a training-induced increase in social support. However, it may be speculated that subjects in the Taiji group, because of their participation in the active study group, might have expected to be better prepared for their upcoming performance task and thus achieved greater emotion regulation during the TSST. To clarify the potential contribution of such an expectancy effect, future research is needed, preferably by including an additional active control group with an intervention raising similar expectations.

Our study has several strengths. First, we used a well-validated standardized acute psychosocial stress task (Dickerson and Kemeny, 2004; Kirschbaum et al., 1993). Second, we used a non-Taiji control group with randomized assignment. Third, we assessed multiple parameters indicating reactivity of different independent stress responsive systems. Fourth, baseline characteristics were thoroughly collected and both study groups were homogenous regarding their demographic and psychometric parameters, indicating a successful randomization of subjects. Finally, both groups had moderate scores in questionnaires assessing baseline levels of perceived stress and depressive affect. It therefore seems unlikely that the reported results are influenced by pre-existing group differences or selection bias related to increased proneness to stress.

The following limitations need to be considered. First, our results are restricted to a group of healthy and well-educated young to middle-aged men and women. They cannot be generalized to other groups with less advantageous health conditions or social backgrounds. Second, the retrospectively assessed average number of Taiji home practice sessions per week, the average time spent on sportive activities per week during the intervention period, and the determination of the menstrual cycle phase were based on self-report. Third, our results are restricted to Taiji novices. The effects of long-term Taiji practice on psychobiological stress-reactivity still need to be investigated. Fourth, our psychobiological stress-reactivity still need to be investigated. Fourth, our psychobiological stress-responsive physiological systems such as the immune, the lipid, or the coagulation system. Also, HPA axis measures

17

other than cortisol such as corticotropin releasing hormone (CRH), or adrenocorticotrophic hormone (ACTH) still need to be examined. Fifth, because of habituation of cortisol responses in the majority of people repeating the TSST (Schommer et al., 2003), it was not possible to assess cortisol stress responses before and after the intervention, nor in the control group after completion of their Taiji course. Sixth, Our non-significant effects of Taiji on  $\alpha$ amylase stress reactivity should be interpreted with care as we cannot rule out a type II error. Future studies, preferably with a higher power, are needed to confirm our non-significant effects of Taiji on  $\alpha$ -amylase stress reactivity as well as the overall stress-reducing effects on the other measures under study. Finally, due to our restrictive exclusion criteria we had a drop-out rate of 30%. However, this rate is comparable to a prior TSST study examining mind body practices (Pace et al., 2009) and does not seem unusual in studies examining Taiji effects on psychological well-being (Wang et al., 2010a).

In conclusion, our results consistently suggest that practicing Taiji attenuates psychobiological stress reactivity. This may underline the role of Taiji as a useful mind-body practice for stress prevention which may contribute to enhance health in the general population. Clinical implications remain to be elucidated.

#### **Conflict of interest**

All authors declare that they have no conflicts of interest.

## **Role of funding source**

Funding for this study was provided by Stiftung für Komplementärmedizin, Gottfried und Julia Bangerter-Rhyner Stiftung and Parrotia Stiftung (to MN) and by the Swiss National Foundation Grant PP00P1\_128565/1 (to PHW). The funding sources had no further role in study design; in the collection, analysis and interpretation of data; in the writing of the report; and in the decision to submit the paper for publication.

## Acknowledgements

Funding for this study was provided by Stiftung für Komplementärmedizin, Gottfried und Julia Bangerter-Rhyner Stiftung and Parrotia Stiftung (to MN) and by the Swiss National Foundation Grant PP00P1 128565/1 (to PHW).

We thank Barbara Schwab, Christina Bürgler, Tina Camenzind, Marina Haller and Nikola Nedeljkovic for their assistance in conducting the study, and Dr. Ursula Wolf and Dietrich von Bonin for their technical support and helpful advises.

## Contributors

MN was involved in study design, writing of the proposal for the ethics committee, enrolment of participants, supervising the intervention, data collection, data analysis, and writing of the manuscript. BA was involved in study design, writing of the proposal for the ethics committee, and manuscript reviewing; KS and RS were involved in study design, and manuscript reviewing; PW was involved in study design, data analysis, and writing of the manuscript. All authors contributed to and have approved the final manuscript.

## References

- Babyak, M.A., 2004. What you see may not be what you get: a brief, nontechnical introduction to overfitting in regression-type models. Psychosom Med, 66, 411–421.
- Benson, S., Arck, P.C., Tan, S., Mann, K., Hahn, S., Janssen, O. E., Schedlowski, M., Elsenbruch, S., 2009. Effects of obesity on neuroendocrine, cardiovascular, and immune cell responses to acute psychosocial stress in premenopausal women. Psychoneuroendocrinology, 34, 181–189.
- Brotman, D.J., Golden, S.H., Wittstein, I.S., 2007. The cardiovascular toll of stress. Lancet, 370, 1089–1100.
- Buchner, A., Faul, F., Erdfelder, E., 1997. G\*Power: A priori, post-hoc, and compromise power analyses for the Macintosh (Version 2.1.2). Trier, Germany: University of Trier.
- Carney, D.R., Cuddy, A.J., Yap, A.J., 2010. Power posing: brief nonverbal displays affect neuroendocrine levels and risk tolerance. Psychol Sci, 21, 1363–1368.
- Cheng, M., 1982. Master Cheng's thirteen chapters on T'ai Chi Chuan. Sweet Chi Press, New York.
- Chida, Y., Hamer, M., 2008. Chronic psychosocial factors and acute physiological responses to laboratory-induced stress in healthy populations: a quantitative review of 30 years of investigations. Psychol Bull, 134, 829–885.
- Chida, Y., Steptoe, A., 2010. Greater cardiovascular responses to laboratory mental stress are associated with poor subsequent cardiovascular risk status: a meta-analysis of prospective evidence. Hypertension, 55, 1026–1032.
- Cohen, J., 1988. Statistical power analysis for the behavior sciences. Lawrence Earlbaum Associates, Hillsdale, New Jersey.

- Cohen, S., Williamson, G., 1988. Perceived stress in a probability sample of the United States. In: Spacapan, S., Oskamp, S. (Eds.), The social psychology of health: Claremont Symposium on applied social psychology. Sage Publications, Newsbury Park, CA, pp. 31–67.
- Dickerson, S.S., Kemeny, M.E., 2004. Acute stressors and cortisol responses: a theoretical integration and synthesis of laboratory research. Psychol Bull, 130, 355–391.
- Ehlert, U., Gaab, J., Heinrichs, M., 2001. Psychoneuroendocrinological contributions to the etiology of depression, posttraumatic stress disorder, and stress-related bodily disorders: the role of the hypothalamus-pituitary-adrenal axis. Biol Psychol, 57, 141–152.
- Esch, T., Duckstein, J., Welke, J., Braun, V., 2007. Mind/body techniques for physiological and psychological stress reduction: stress management via Tai Chi training a pilot study. Med Sci Monit, 13, CR488–497.
- Gaab, J., Blattler, N., Menzi, T., Pabst, B., Stoyer, S., Ehlert, U., 2003. Randomized controlled evaluation of the effects of cognitive-behavioral stress management on cortisol responses to acute stress in healthy subjects. Psychoneuroendocrinology, 28, 767–779.
- Gyllensten, A.L., Hui-Chan, C.W., Tsang, W.W., 2010. Stability limits, single-leg jump, and body awareness in older Tai Chi practitioners. Arch Phys Med Rehabil, 91, 215–220.
- Hamer, M., O'Donnell, K., Lahiri, A., Steptoe, A., 2010. Salivary cortisol responses to mental stress are associated with coronary artery calcification in healthy men and women. Eur Heart J, 31, 424–429.
- Hammerfald, K., Eberle, C., Grau, M., Kinsperger, A., Zimmermann, A., Ehlert, U., Gaab, J.,
  2006. Persistent effects of cognitive-behavioral stress management on cortisol responses to acute stress in healthy subjects--a randomized controlled trial.
  Psychoneuroendocrinology, 31, 333–339.

- Hautzinger, M., Bailer, M., 1993. Allgemeine Depressions-Skala [Center for Epidemiological Studies Depression Scale]. Beltz, Weinheim.
- Jahnke, R., Larkey, L., Rogers, C., Etnier, J., Lin, F., 2010. A comprehensive review of health benefits of qigong and tai chi. Am J Health Promot, 24, e1–e25.
- Jin, P., 1989. Changes in heart rate, noradrenaline, cortisol and mood during Tai Chi. J Psychosom Res, 33, 197–206.
- Jin, P., 1992. Efficacy of Tai Chi, brisk walking, meditation, and reading in reducing mental and emotional stress. J Psychosom Res, 36, 361–370.
- Kirschbaum, C., Kudielka, B.M., Gaab, J., Schommer, N.C., Hellhammer, D.H., 1999. Impact of gender, menstrual cycle phase, and oral contraceptives on the activity of the hypothalamus-pituitary-adrenal axis. Psychosom Med, 61, 154–162.
- Kirschbaum, C., Pirke, K.M., Hellhammer, D.H., 1993. The 'Trier Social Stress Test'--a tool for investigating psychobiological stress responses in a laboratory setting. Neuropsychobiology, 28, 76–81.
- Klein, P.J., Adams, W.D., 2004. Comprehensive therapeutic benefits of Taiji: a critical review. Am J Phys Med Rehabil, 83, 735–745.
- Kudielka, B.M., Buske-Kirschbaum, A., Hellhammer, D.H., Kirschbaum, C., 2004. HPA axis responses to laboratory psychosocial stress in healthy elderly adults, younger adults, and children: impact of age and gender. Psychoneuroendocrinology, 29, 83–98.
- Lenton, E.A., Landgren, B.M., Sexton, L., 1984. Normal variation in the length of the luteal phase of the menstrual cycle: identification of the short luteal phase. Br J Obstet Gynaecol, 91, 685–689.
- Lovallo, W.R., Gerin, W., 2003. Psychophysiological reactivity: mechanisms and pathways to cardiovascular disease. Psychosom Med, 65, 36–45.

- Pace, T.W., Negi, L.T., Adame, D.D., Cole, S.P., Sivilli, T.I., Brown, T.D., Issa, M.J., Raison,
   C.L., 2009. Effect of compassion meditation on neuroendocrine, innate immune and
   behavioral responses to psychosocial stress. Psychoneuroendocrinology, 34, 87–98.
- Radloff, L.S., 1977. The CES-D Scale: A self-report depression scale for research in the general population. Applied Psychological Measurement, 1, 385–401.
- Raison, C.L., Miller, A.H., 2003. When not enough is too much: the role of insufficient glucocorticoid signaling in the pathophysiology of stress-related disorders. Am J Psychiatry, 160, 1554–1565.
- Rimmele, U., Zellweger, B.C., Marti, B., Seiler, R., Mohiyeddini, C., Ehlert, U., Heinrichs, M., 2007. Trained men show lower cortisol, heart rate and psychological responses to psychosocial stress compared with untrained men. Psychoneuroendocrinology, 32, 627–635.
- Robins, J.L., McCain, N.L., Gray, D.P., Elswick, R.K., Walter, J.M., McDade, E., 2006. Research on psychoneuroimmunology: Tai Chi as a stress management approach for individuals with HIV disease. Appl Nurs Res, 19, 2–9.
- Robinson, R., 2006. Tai Chi for you the comprehensive guide to Tai Chi at home for everybody. Duncan Braid Publishers, London.
- Rohleder, N., Kirschbaum, C., 2006. The hypothalamic-pituitary-adrenal (HPA) axis in habitual smokers. Int J Psychophysiol, 59, 236–243.
- Rohleder, N., Nater, U. M., 2009. Determinants of salivary alpha-amylase in humans and methodological considerations. Psychoneuroendocrinology, 34, 469–485.
- Rosmond, R., Bjorntorp, P., 2000. The hypothalamic-pituitary-adrenal axis activity as a predictor of cardiovascular disease, type 2 diabetes and stroke. J Intern Med, 247, 188–197.
- Rozanski, A., Blumenthal, J.A., Davidson, K.W., Saab, P.G., Kubzansky, L., 2005. The epidemiology, pathophysiology, and management of psychosocial risk factors in

cardiac practice: the emerging field of behavioral cardiology. J Am Coll Cardiol, 45, 637–651.

- Rozanski, A., Blumenthal, J. A., Kaplan, J., 1999. Impact of psychological factors on the pathogenesis of cardiovascular disease and implications for therapy. Circulation, 99, 2192–2217.
- Schommer, N.C., Hellhammer, D.H., Kirschbaum, C., 2003. Dissociation between reactivity of the hypothalamus-pituitary-adrenal axis and the sympathetic-adrenal-medullary system to repeated psychosocial stress. Psychosom Med, 65, 450–460.
- Shonkoff, J.P., Boyce, W.T., McEwen, B.S., 2009. Neuroscience, molecular biology, and the childhood roots of health disparities: building a new framework for health promotion and disease prevention. JAMA, 301, 2252–2259.
- Steptoe, A., Donald, A.E., O'Donnell, K., Marmot, M., Deanfield, J.E., 2006. Delayed blood pressure recovery after psychological stress is associated with carotid intima-media thickness: Whitehall psychobiology study. Arterioscler Thromb Vasc Biol, 26, 2547– 2551.
- Steptoe, A., Hamer, M., Chida, Y., 2007. The effects of acute psychological stress on circulating inflammatory factors in humans: a review and meta-analysis. Brain Behav Immun, 21, 901–912.
- Steyer, R., Schwenkmezger, P., Notz, P., Eid, M., 1997. Der Mehrdimensionale Befindlichkeitsfragebogen (MDBF) [MDMQ - Multidimensional Mood Questionnaire]. Hogrefe, Göttingen.
- Storch, M., Gaab, J., Kuttel, Y., Stussi, A.C., Fend, H., 2007. Psychoneuroendocrine effects of resource-activating stress management training. Health Psychol, 26, 456–463.
- Taylor-Piliae, R.E., Haskell, W.L., Waters, C.M., Froelicher, E.S., 2006. Change in perceived psychosocial status following a 12-week Tai Chi exercise programme. J Adv Nurs, 54, 313–329.

U.S. National Institutes of Health, 2010. http://nccam.nih.gov/health/whatiscam/

- Uhlig, T., Fongen, C., Steen, E., Christie, A., Odegard, S., 2010. Exploring Tai Chi in rheumatoid arthritis: a quantitative and qualitative study. BMC Musculoskelet Disord, 11, 43.
- von Kanel, R., Mills, P.J., Fainman, C., Dimsdale, J.E., 2001. Effects of psychological stress and psychiatric disorders on blood coagulation and fibrinolysis: a biobehavioral pathway to coronary artery disease? Psychosom Med, 63, 531–544.
- Wang, C., Bannuru, R., Ramel, J., Kupelnick, B., Scott, T., Schmid, C.H., 2010a. Tai Chi on psychological well-being: systematic review and meta-analysis. BMC Complement Altern Med, 10, 23.
- Wang, C., Schmid, C.H., Rones, R., Kalish, R., Yinh, J., Goldenberg, D. L., Lee, Y., McAlindon, T., 2010b. A randomized trial of tai chi for fibromyalgia. N Engl J Med, 363, 743–754.
- Wayne, P.M., Kaptchuk, T.J., 2008. Challenges inherent to T'ai Chi research: part I--T'ai Chi as a complex multicomponent intervention. J Altern Complement Med, 14, 95–102.
- Wolf, S.L., Coogler, C., Xu, T., 1997. Exploring the basis for Tai Chi Chuan as a therapeutic exercise approach. Arch Phys Med Rehabil, 78, 886–892.
- Yeh, G.Y., McCarthy, E.P., Wayne, P.M., Stevenson, L.W., Wood, M.J., Forman, D., Davis, R.B., Phillips, R.S, 2011. Tai Chi exercise in patients with chronic heart failure. Arch Intern Med, 171, 750–757.
- Yeh, G.Y., Wood, M.J., Lorell, H.B., Stevenson, L.W., Eisenberg, D.M., Wayne, P.M., Goldberger, A.L., Davis, R.B., Phillips, R.S, 2004. Effects of Tai Chi mind-body movement therapy on functional status and exercise capacity in patients with chronic heart failure: a randomized controlled trial. Am J Med, 117, 541–548.

# Tables

 Table 1
 Demographic, Taiji-related, and psychometric group characteristics of the 49 subjects under study who

 completed the Trier Social Stress Test (TSST)

	Taiji group Control group			
Group characteristics	(n = 26)	(n = 23)	р	
Age <sup>1</sup> (years)	35.77 ±1.61	35.74 ±1.31	.99	
Gender (male / female)	8 / 18	9 /14	.56	
Menstrual cycle phase at TSST examination day (female subjects in luteal phase / in follicular phase)	9/9	4 / 10	.29	
Body mass index (kg/m <sup>2</sup> )	23.47 ±.67	23.51 ±.79	.97	
Education (with / without high school degree i.e. Swiss "Matura")	20 / 6	17 / 6	1.00	
Occupational status (full or part time workers / students)	24 / 2	23 / 0	.49	
Smoking (non smokers / light smokers <sup>2</sup> )	21/5	18 / 5	1.00	
Sportive activity – during the intervention (hrs/week)	2.40 ±.37	2.98 ±.52	.37	
Previous experience with mind-body practices (months of regular practice; pre intervention)	15.62 ±6.03	29.13 ±10.68	.26	
Depressive affect (ADS-K score)	10.88 ±1.35	11.04 ±1.45	.94	
Perceived stress (PSS score)	17.46 ±1.03	17.91 ±1.22	.78	
Taiji classes attended (incl. %-value)	20.65 ±.59 (86%)	-	-	
Taiji practice at home (number of sessions/week)	1.69 ±.33	-	-	

<sup>1</sup> Continuous data are expressed as mean  $\pm$  S.E.M.

<sup>2</sup> smoking less than 5 cigarettes per day

Variables	Taiji Group (n = 26)			Control Group (n = 23)			
	Pre TSST	Post TSST	Stress change <sup>2</sup>	Pre TSST	Post TSST	Stress change <sup>b</sup>	р <sup>3</sup>
Self-reported stressfulness (VAS) <sup>4</sup>	1.22 ±.19	3.47 ±.45	2.25 ±.39	1.01 ±.20	4.91 ±.48	3.90 ±.41	.006
Calmness (MDMS) ⁵	16.47 ±.46	12.78 ±.62	-3.69 ±.54	16.25 ±.49	10.64 ±.66	-5.61 ±.57	.019
Mood (MDMS) ⁵	17.30 ±.44	14.23 ±.74	-3.07 ±.64	17.19 ±.47	12.39 ±.79	-4.80 ±.68	.070

 Table 2
 Psychological reactivity in response to the Trier Social Stress Test (TSST)<sup>1</sup>

<sup>1</sup> All data are expressed as mean  $\pm$  S.E.M.

<sup>2</sup> Stress change = post TSST value minus pre TSST value

<sup>3</sup> p-values refer to repeated measures ANCOVAs with prior mind-body practice as a covariate

<sup>4</sup> VAS = visual analogue scale ranging from 0 = 'not stressful at all' to 10 = 'extremely stressful'

<sup>5</sup> MDMS = multidimensional mood scale ranging from 5 to 20 with higher scores indicating a higher degree of

calmness and a more positive mood

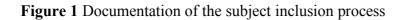
## **Figure Legends**

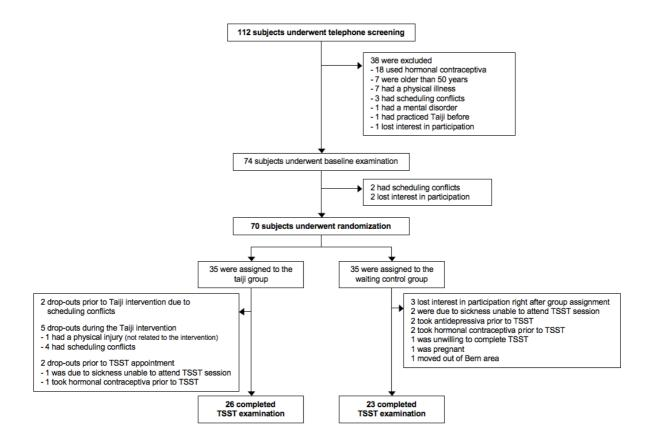
## Legend to Figure 1

Flow diagram for the progress through the phases of the randomized trial (based on the consolidated standards of reporting trials [CONSORT] recommendations).

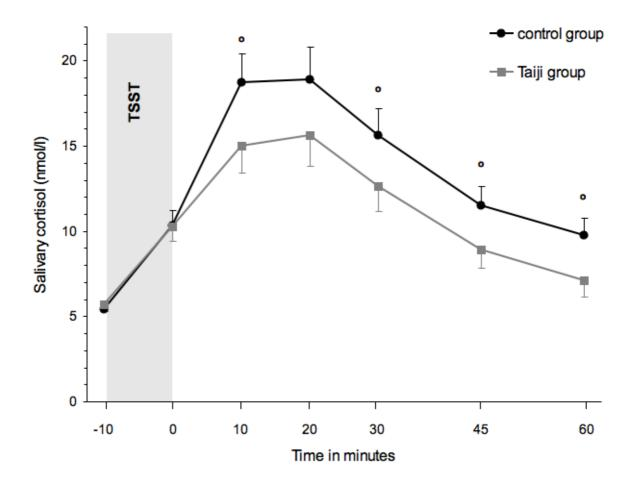
## Legend to Figure 2

Values are means ±S.E.M. We calculated ANCOVAs with repeated measures of physiological stress parameters as dependent variables and group (Taiji vs. Control) as the independent variable. We controlled for physiological baseline level, age, gender, menstrual cycle phase and prior experience with mind-body practices as covariates. The Taiji group showed attenuated cortisol stress reactivity (p = .028; Figure 2a),  $\alpha$ -amylase levels (p = .049; Figure 2b), as well as lower heart rate stress responses (p = .028; Figure 2c). Significance levels are: ° = p < .1; \* = p < .05; \*\* = p < .01).

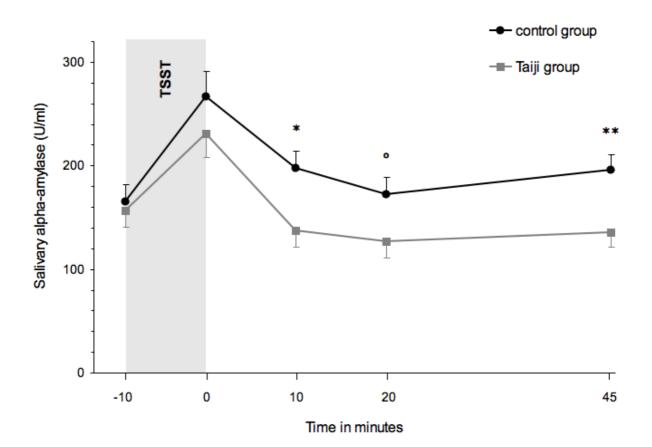












31



